

Portfolio Managers' Views

7 June 2023 FUND MANAGEMENT DEPARTMENT

1.0 MALAYSIA & REGIONAL

The Week in Review (29 May - 2 June 2023) & Our Managers' Views

- We invest in Taliworks (TWK) for its sustainable high dividend yields: TWK's Q1'23 net profit increased by 1.5% YoY due to higher water, toll and solar contributions. We see more potential in TWK as it will likely raise the water tariff and toll rates, further supporting its earnings and dividends. Moreover, we are not overly concerned about the delays of the Rasau Project as it is a very impactful project for the Selangor state. Thus, the project will likely progress in the coming quarters.
- We invest in ELK-DESA (ELK) for its sustainable, strong loan growth and high dividend yields: ELK's Q4'23 net profit increased by 35% YoY, driven by a higher-than-industry average loan growth of 23% YoY. ELK will likely achieve a double-digit loan growth due to the strong demand for second-hand vehicle hire purchase loans. Moreover, ELK re-implemented its repossession policy, allowing it to recover some bad debts. Thus, earnings and dividends should remain stable.
- We invest in YTLREIT (YTLR) for its high dividend yields and potential upside from its Australian hotels: YTLR's Q3'23 distributable income rose 44% YoY due to higher contributions from its Australian hotels. We expect YTLR to pay higher dividends once it receives deferred rentals from its Australian hotels this year. Moreover, given that the short-term international arrival in Mar-23 is 65% of Mar-19, there is still room for Australian hotels to recover back to pre-covid levels.
- We invest in Ann Joo for its return to profitability as margins improve: Ann Joo reported that although sales have declined by 15%, its bottomline has improved from a loss of RM66mil to a loss of RM21mil. This was due to lower sales volume which was offset by better selling prices. We believe the sector will experience margin improvements and the downside risks of steel prices to be limited as operating costs such as utilities and coal prices are expected to come down significantly as the year
- We invest in Press Metal on Weak Aluminium Supply: Press Metal saw sales decline by 20% but profits rising 30% QoQ. The better margins were because carbon anode prices, one of its key raw materials, saw prices fall 30% during the quarter. Moving forward, we believe there is a secular weakness in aluminium supply which will become more evident once demand improves. We expect aluminium's supply tightness to drive aluminium prices and subsequently improve Press Metal's earnings.
- **Valuations:** KLCI valuations are trading at very attractive levels. For instance, its 2023 price-earnings ratio ("PER") of 13.3x is well below the bottom of its 12-year range of approximately 15x PER. Similarly, its dividend yields are trading at 4.5%, above the 10-year high of 4.3% last seen in Q1 of 2021. Price-to-book ratios are also attractive at 1.2x, which are levels last seen only during the market bottom for Covid in Mar-20. Hence, we remain optimistic for the prospects of the Malaysian markets.

0-

1.0 MALAYSIA & REGIONAL

The Week in Review (29 May - 02 June 2023) & Our Managers' Views

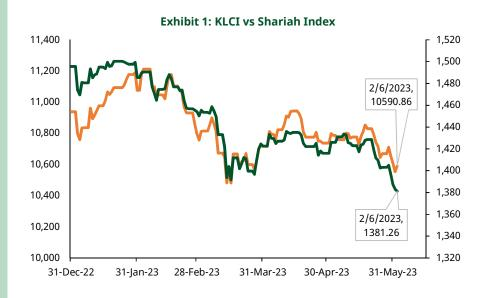
Ringgit Depreciation: The equity market is dragged down by the depreciating Ringgit. Anecdotally our conversations with the management of listed companies reveal that although import prices of raw materials (such as wheat, coal, barley, malt etc.) have declined, the cost savings were partially offset by the weaker Ringgit. On the other hand, exporters such as companies in the technology and plantation industry are also not benefitting from the weaker Ringgit due to falling global demand.

We believe that companies that earn their revenues in USD with pricing power such as airlines and tourism should benefit well from a slower export and strong USD environment.

China's consumer spending on services like travel and eating out are compensating for the lag in China's manufacturing: China's industrial profits fell -21% YoY and the manufacturing purchasers' manufacturing index (PMI) fell to 48.8 in May-23 (-2.7 point lower vs Apr-23). Our funds are invested in proxies to China's growing consumption via e-commerce retail, travel technology and booking platforms.

2.0 MALAYSIA MARKET REVIEW

Bursa Construction Index rose 3.1% WTD, led by IJM & Gamuda.



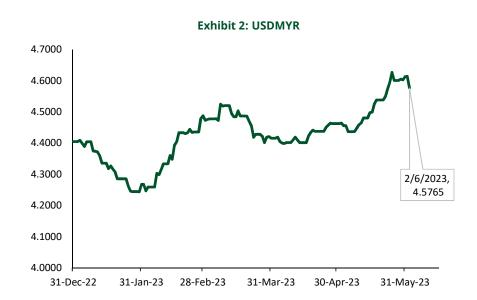
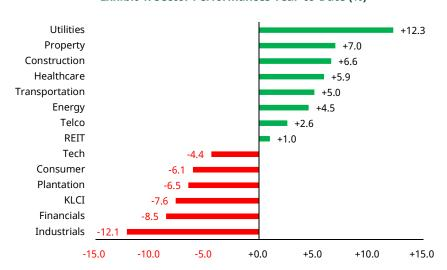


Exhibit 3: Sector Performances Week-to-Date (%)



Exhibit 4: Sector Performances Year-to-Date (%)



2.1 MALAYSIA VALUATIONS

Valuations Remain at Historical Bottoms - BUY Territory

Exhibit 5: MY's Premium/Discount (%) to ASEAN & Asia (on Current PER, %)

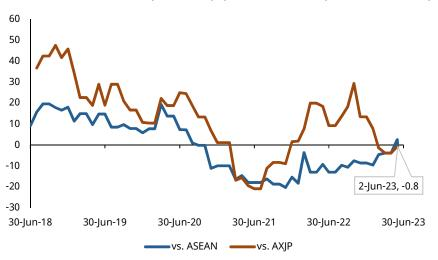


Exhibit 7: KLCI's Price-to-Book Ratio (PBR, x)

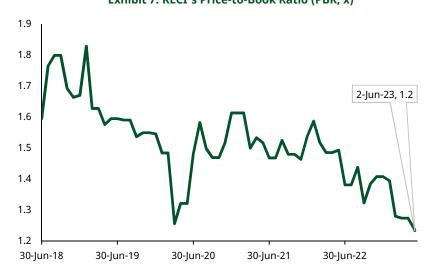


Exhibit 6: KLCI's Price-Earnings Ratio (PER, x)

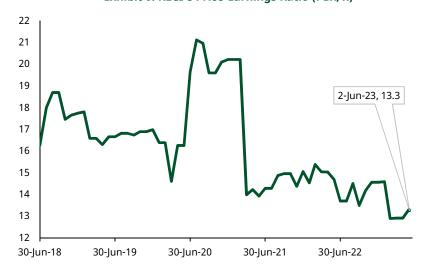
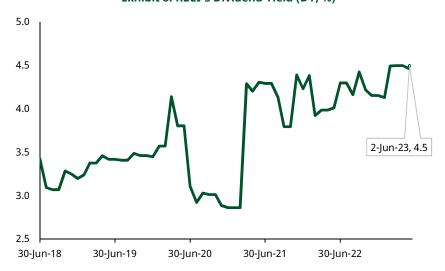


Exhibit 8: KLCI's Dividend Yield (DY, %)



Source: Bloomberg, based on consensus estimates

3.0 REGIONAL MARKETS REVIEW

Taiwan & Korea Outperformance Driven by Technology Stocks

Exhibit 1: Country Performances Week-to-Date (%)

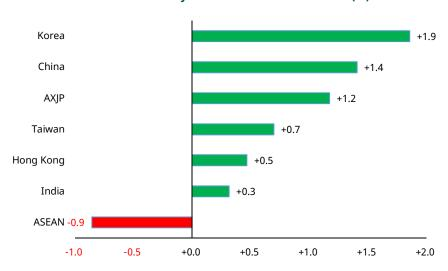


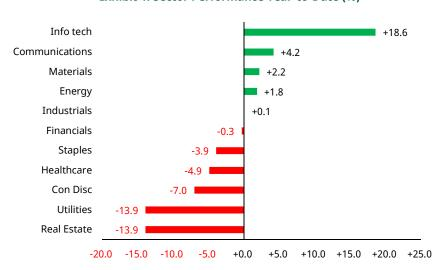
Exhibit 2: Country Performances Year-to-Date (%)



Exhibit 3: Sector Performances Week-to-Date (%)



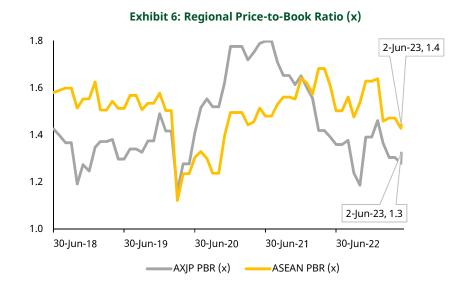
Exhibit 4: Sector Performance Year-to-Date (%)



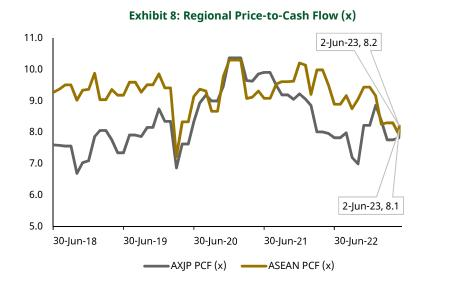
3.1 REGIONAL VALUATIONS

We See The Market's Retracement As An Opportunity To Buy









4.0 FOREIGN FUND FLOWS

Foreign Funds Net Buy Taiwan, India and South Korea Since End of May-23

Exhibit 9: Selected ASEAN Equity Markets (Net USD mil)

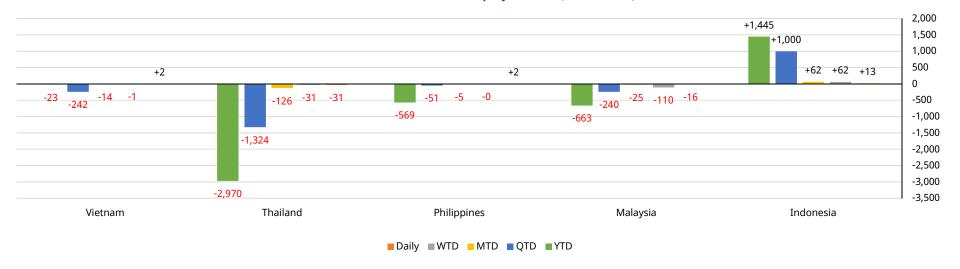
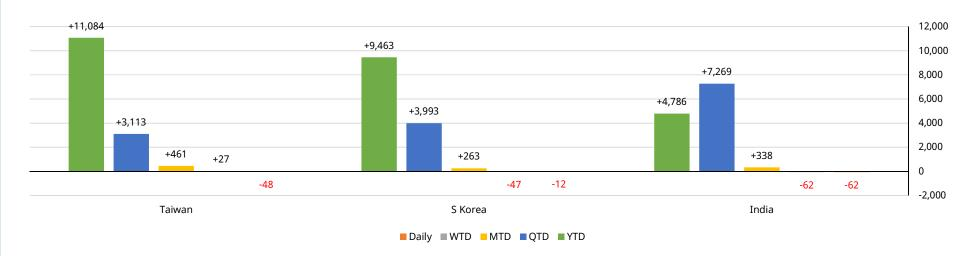


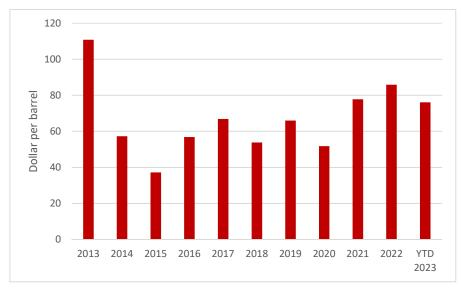
Exhibit 10: Selected North and West Asian Markets (Net USD mil)

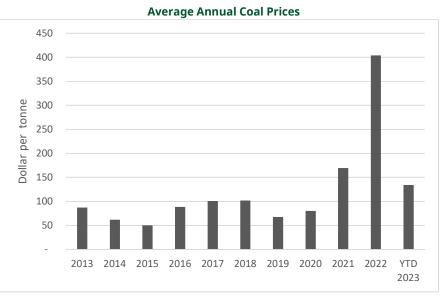


5.0 Energy Annual Prices

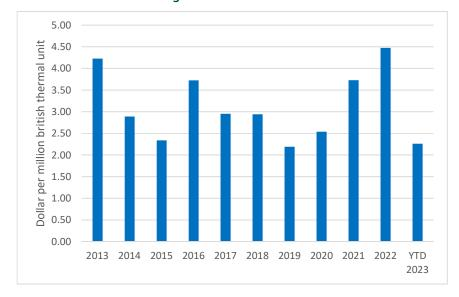
Energy Prices Weakened But Oil Remained Elevated Due To Tight Supply

Average Annual Brent Oil Prices

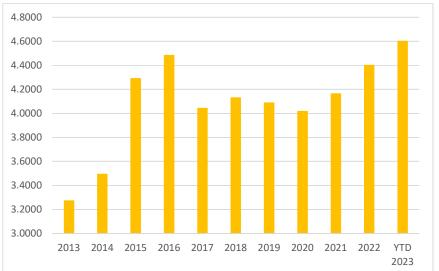




Average Annual Natural Gas Prices



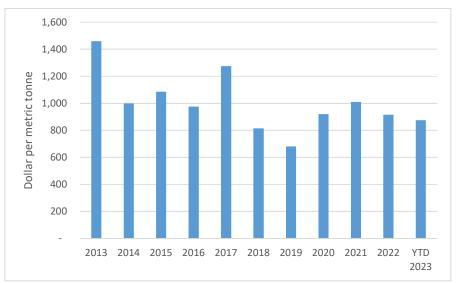




5.1 Petrochemical Annual Prices

Modest Price Increase On China's Reopening Demand



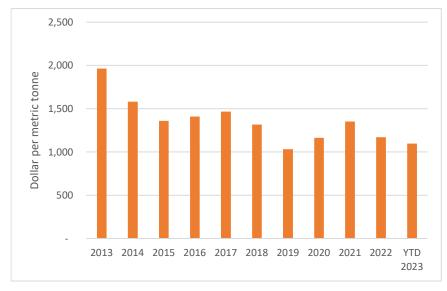




2023

Average Annual HDPE Prices

Average Annual Polyethylene Prices



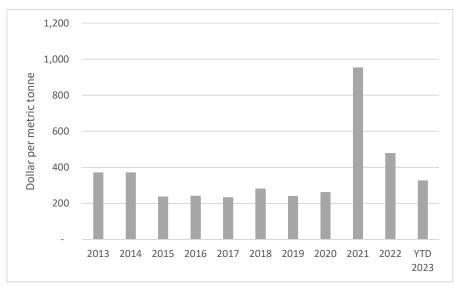
Average Annual LLDPE Prices



5.2 Fertiliser Annual Prices

Ammonia & Urea Prices Trend Lower, Tracking Natural Gas Prices

Average Annual Urea Prices

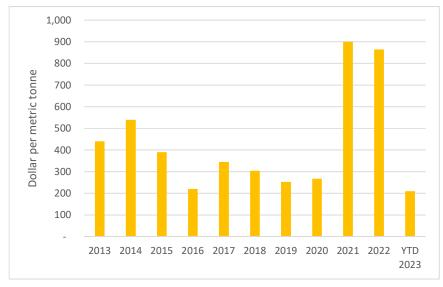


Average Annual Methanol Prices

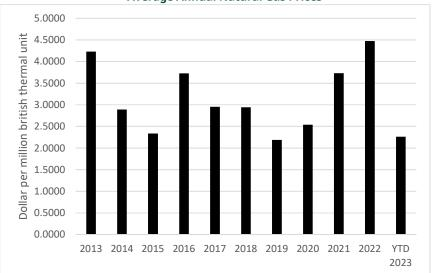


Source: Bloomberg

Average Annual Ammonia Prices



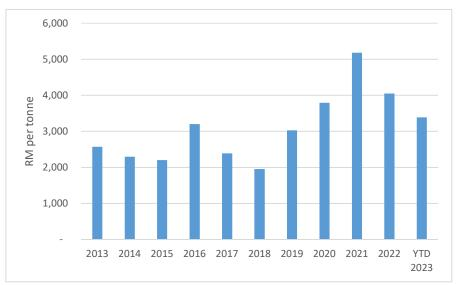
Average Annual Natural Gas Prices



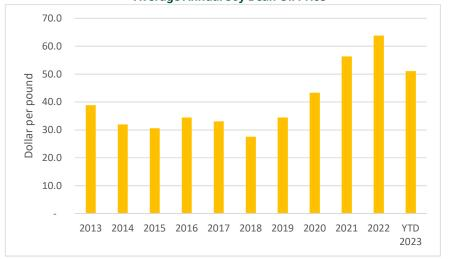
5.3 Agricultural Annual Prices

Palm Oil Prices Supported By Resilient Demand

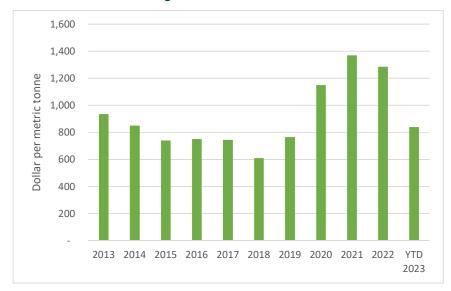
Average Annual Palm Oil Prices



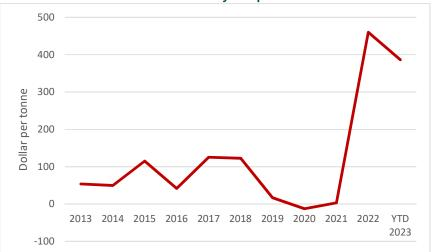
Average Annual Soy Bean Oil Price



Average Annual Sunflower Oil Prices



Palm Oil Soy Oil Spread



DISCLAIMER

This document is prepared for general circulation and for information purposes only and under no circumstances should it be considered or intended as an offer to sell or a solicitation of an offer to buy the securities referred to herein. Investors should note that values of such securities, if any, may fluctuate and that each security's price or value may rise or fall. Opinions or recommendations contained herein are in form of technical ratings and fundamental ratings. Fundamental ratings include various financial data from the income statement, balance sheet, and cash flow statement items such as sales, profit, all important ratios, cash flows, working capital, cash conversion cycle and etc. over the past quarters and years. Technical ratings may differ from fundamental ratings as technical valuations apply different methodologies and are purely based on price and volume-related information extracted from the relevant jurisdiction's stock exchange in the equity analysis. Accordingly, investors' returns may be less than the original sum invested. Past performance is not indicative of future performance. This document is not intended to provide personal investment advice and does not take into account the specific investment objectives, the financial situation and the particular needs of persons who may receive or read this document. Investors should therefore seek financial, legal and other advice regarding the appropriateness of investing in any securities or the investment strategies discussed or recommended in this document. The information contained herein has been obtained from sources believed to be reliable but such sources have not been independently verified by Astute Fund Management Berhad ("AFMB") (formerly known as Apex Investment Services Berhad) and consequently no representation is made as to the accuracy or completeness of this document by AFMB and it should not be relied upon as such. Accordingly, AFMB and its officers, directors, associates, connected parties and/or employees (collectively, "Representatives") shall not be liable for any direct, indirect or consequential losses or damages that may arise from the use or reliance of this document. Any information, opinions or recommendations contained herein are subject to change at any time, without prior notice. This document may contain forward-looking statements which are often but not always identified by the use of words such as " anticipate", "believe", "estimate", intend", "plan", " expect", "forecast", "predict" and "project" and statements that an event or result "may", "will", "can", "should", "could " or "might" occur or be achieved and other similar expressions. Such forward-looking statements are based on assumptions made and information currently available to us and are subject to certain risks and uncertainties that could cause the actual results to differ materially from those expressed in any forward-looking statements. Readers are cautioned not to place undue relevance on these forward looking statements. AFMB expressly disclaims any obligation to update or revise any such forward-looking statements to reflect new information, events or circumstances after the date of this publication or to reflect the occurrence of unanticipated events. AFMB and its officers, directors and employees, including persons involved in the preparation or issuance of this document, may, to the extent permitted by law, from time to time participate or invest in financing transactions with the issuer(s) of the securities mentioned in this document, perform services for or solicit business from such issuers, and/or have a position or holding, or other material interest or effect transactions, in such securities or options thereon, or other investments related thereto. In addition, it may make markets in the securities mentioned in the material presented in this document. One or more directors, officers and/or employees of AFMB may be a director of the issuers of the securities mentioned in this document to the extent permitted by law. This document is prepared for the use of AFMB clients, consultants or Representatives and may not be reproduced, altered in any way, transmitted to, copied or distributed to any other party in whole or in part in any form or manner without the prior express written consent of AFMB. AFMB and its Representatives accepts no liability whatsoever for the actions of third parties in this respect. This document is not directed to or intended for distribution to or use by any person or entity who is a citizen or resident of or located in any locality, state, country or other jurisdiction where such distribution, publication, availability or use would be contrary to law or regulation. This document is for distribution only under such circumstances as may be permitted by applicable law. The securities described herein may not be eligible for sale in all jurisdictions or to certain categories of investors. Without prejudice to the foregoing, the reader is to note that additional disclaimers, warnings or qualifications may apply based on geographical location of the person or entity receiving this document.

This document has not been reviewed by the Securities Commission Malaysia ("SC"), Federation of Investment Managers Malaysia ("FIMM") and Employees Provident Fund ("EPF"). The SC, FIMM and EPF are not liable for this document and are not in any way associated with this document. The SC, FIMM and EPF are not responsible for the contents herein and do not make any representation on the accuracy or completeness of this document, either in whole or in part.

Data, charts and news sources are derived from Bloomberg, Portfolio Managers' Views are from Astute Fund Management Berhad.